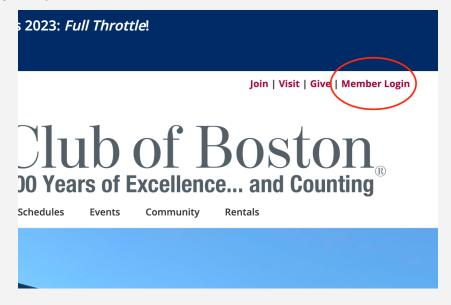
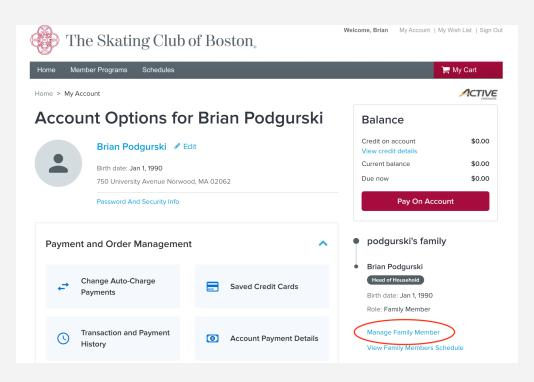


## Enrolling into Text-Message Alerts via ActiveNet

Step 1: Log into your ActiveNet account from the Club's website



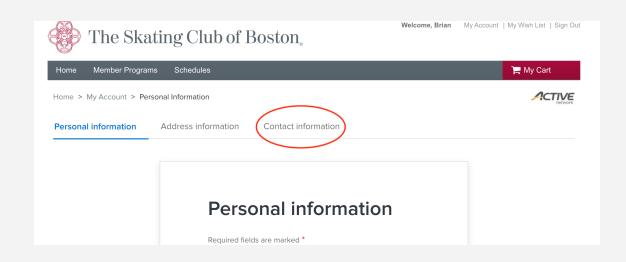
**Step 2:** Click "Manage Family Member/Members" on the lower, right–hand side of the page



**Step 3:** Click "Edit Information" on the family member you wish to enroll for text alerts



Step 4: On the next page, click "Contact information" at the top



**Step 5:** *Enter the family member's cell phone number and service provider and click "Agree"* 

<b>Contact information</b>				
Required fields are marked *				
Text Message Alert phone				
Area code Number Extension				
617 - 7825900 -				
Text Message Alert phone operator				
Verizon (vtext.com)				
Agree to receive text messages?				
Primary phone				

Step 6: Scroll down to the bottom of the page and click "Save"

Area code	Primary phone	Extension	
Area code	Other phone	Extension	
			Cancel

**Step 7:** *Repeat Steps 2–6 for each additional family member you wish to enroll*